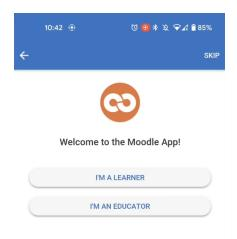
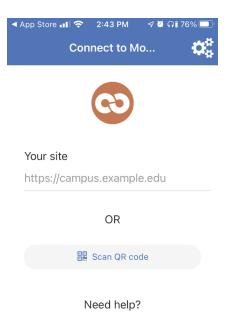
## Open LMS Login

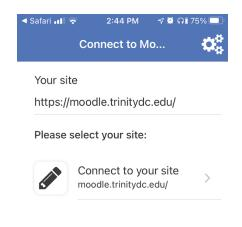
 Choose "I'm a Learner" or "I'm an Educator"



2. Under "Your site" type: moodle.trinitydc.edu




3. Click the "Connect to your site" Button below

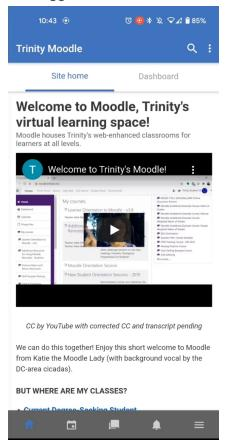


Need help?

**4.** Use your Trinity login for your username and password. Click Login



## 5. Confirm you're logged in



If you experience any issues, please double check the following:

The site address is typed correctly

Your username and password are correct when you type them into the browser login through a computer